A Guide to Radio Frequency Hazards with Electric Detonators

J. Hugh Strong, James H. Turner, and Michael W. Wortham

> Sydney Cheryl Sutton Editor



N.C. Department of Labor Division of Occupational Safety and Health 4 W. Edenton St. Raleigh, NC 27601-1092

> Cherie K. Berry Commissioner of Labor

N.C. Department of Labor Occupational Safety and Health Program

Cherie K. Berry Commissioner of Labor OSHA State Plan Designee

Acknowledgments

A Guide to Radio Frequency Hazards with Electric Detonators was prepared for the North Carolina Department of Labor by the Mine and Quarry Bureau of the North Carolina Department of Labor. The Mine and Quarry Bureau gratefully acknowledges the cooperation of the Institute of Makers of Explosives (IME), Washington, D.C., in the preparation of this guide. All of the tables in part 2 of this guide were taken from IME Safety Library Publication No. 20.

To obtain additional copies of this book, or if you have questions about N.C. occupational safety and health standards or rules, please contact:

N.C. Department of Labor Bureau of Education, Training and Technical Assistance 4 W. Edenton St. Raleigh, NC 27601-1092

Phone: (919) 807-2875 or 1-800-NC-LABOR

Additional sources of information are listed on the inside back cover of this book.

The projected cost of the OSHNC program for federal fiscal year 2002–2003 is \$13,130,589. Federal funding provides approximately 37 percent (\$4,920,000) of this total. Printed 3/98. 2M



Contents

Part	Pa	age
	Foreword	v
	Introduction	vi
1	Electric Detonators and Hazards Posed	
	by Radio Frequency Energy	1
	Initiation of Electric Detonators	
	by Radio Frequency Energy	1
	Radio Frequency Energy Sources	2
	Radio Frequency Pickup Circuits	8
	General Precautions against RF	
	Energy Sources	12
	Transportation of Electric Detonators	13
	Citizens Band Transmitters and	
	Cellular Telephones	14
2	Tables of Distances—RF Sources and	
	Electric Detonators	15
	I. Recommended Distances for Commerce	ial
	AM Broadcast Transmitters	15
	II. Recommended Distances for	
	Transmitters up to 50 MHz	16
	III. Recommended Distances for VHF TV	
	FM Broadcasting Transmitters	16
	IV. Recommended Distances for UHF TV	
	Transmitters	17
	V. Radio Transmitting Stations	18
	VI. Recommended Distances of Mobile	
	Transmitters Including Amateur	
	and Citizens Band	20

Appendix—Standards and Regulations	
for the Use of Electric Detonators around	
Radio Frequency Hazards	22
Glossary	26
References	28

Foreword

The Mine and Quarry Bureau of the North Carolina Department of Labor prevents work-related injuries and illnesses by offering training in the safe use of explosives and blasting devices. *A Guide to Radio Frequency Hazards with Electric Detonators* contributes to that objective. It describes hazards of radio frequency energy to the loading and firing of electrically initiated blasting operations and sets forth precautions that should be taken during such operations. Many of these hazards are covered by the state's Occupational Safety and Health Division's (OSHNC) standards.

In this state, the North Carolina Department of Labor consultants and inspectors administer the federal OSHA laws through a plan approved by the U.S. Department of Labor. All current OSHA standards are enforced. Many educational programs, publications (including this guide), and other services are also offered to help inform people about their rights and responsibilities regarding OSHA.

As you look through this guide, please remember that OSHA's mission is greater than just enforcement. An equally important goal is to help citizens find ways to create safe and healthy workplaces. Reading and using the information in this booklet, like other educational materials produced by the North Carolina Department of Labor, can help.

> Cherie K. Berry Commissioner of Labor

Introduction

The purpose of this guide is to promote safe work practices by assisting persons who use electric detonators in assessing hazards of the initiation of commercial electric detonators by radio frequency (RF) energy. This guide also provides tables of safe distances from RF sources for the use of electric detonators.

Part 1 identifies major RF sources. Part 2 offers tables for safe distances between particular RF sources and the use of electric detonators. Adherence to the tables in part 2 provides the user of electric detonators a high degree of assurance that the blasting layout should be safe from RF initiation.

This guide applies to commercial electric detonators. It does not apply to military electric firing devices. It is recommended that, prior to market introduction, any imported electric detonators be tested for safety properties by an authorized United States laboratory, such as the U.S. Bureau of Mines or Bureau of Explosives.

Information in this guide derives from sources reflecting competent analysis and research and is believed to be accurate. Nevertheless, the reader cannot be guaranteed that the guide will apply to every application or variation in the use of electric detonators. The references section of this guide includes additional sources of information for unusual situations in which electric detonators are used.

The information contained in this guide is based upon many years of practical experience and the latest and most widely accepted publications available in the field. As such, it is believed that all data presented are both accurate and reliable. However, the North Carolina Department of Labor makes no warranties, expressed or implied, to the user of this publication. All risks associated with the use of the information are assumed by the user, and the North Carolina Department of Labor hereby expressly denies any and all liability for use of this information. This publication is not to be taken as a license to operate or recommendation to infringe any patent.

Though this guide is not intended to be inconsistent with OSH or MSHA standards, if an area is considered by the reader to be inconsistent, the standard should be followed. 1

Electric Detonators and Hazards Posed by Radio Frequency Energy

The normal method of firing an electric detonator is to apply electric energy from a power source such as a blasting machine or power line to the blasting circuit or to the open ends of the detonator wires. This electrical energy flows through the wires to the detonator and causes the resistance wire inside the detonator to heat the primary explosives to the burning (explosion) temperature.

Initiation of Electric Detonators by Radio Frequency Energy

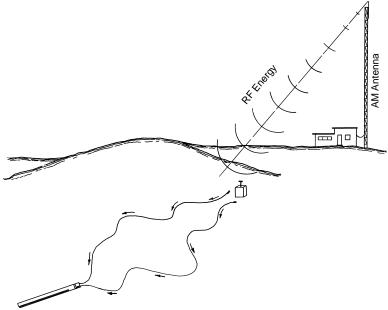
The possibility of premature explosions of electric detonators due to RF energy is remote. Each year throughout the continental United States approximately 100 million such detonators are used with few mishaps. However, there have been authenticated cases in which detonators were prematurely initiated by RF transmission to the detonator wires. Subsequent investigations revealed that the instances would not have occurred if proper safe distances from the RF sources had been maintained.

How RF Energy Initiates Electric Detonators

If the electric detonator wires are located in a strong RF field (near a transmitter that is radiating RF power), the usually insulated but unshielded leg wires or circuit wires will act as an antenna similar to that on a radio or TV set. That is true whether the circuit wires are connected to a blasting machine or not, or whether they are shunted (short circuited ends) or not shunted (open ends). This antenna will absorb RF energy from the transmitter RF field and the electric current transmitted to the detonator wires will flow into the detonator. (See figure 1.) Depending on the strength of the RF field and the antenna configuration formed by the detonator wires and its orientation, sufficient RF energy may be induced in the wires to fire the electric detonator.

Figure 1

RF Energy Absorbed by Detonator Leg Wires



Electric Detonator

Radio Frequency Energy Sources

Radio frequency transmitters include citizens band (CB) radios, cellular telephones, AM and FM radios, radar, and television. These transmitters create powerful electromagnetic fields, which decrease in intensity with distance from the transmitter antenna. Tests have demonstrated that electric detonator wires, under particular conditions and circumstances, may absorb enough electrical energy from such fields to cause their explosion.


Mobile cellular telephones and CB radios pose unusual problems. In recent years their use has greatly expanded. Mobile cellular telephones transmit RF energy during sending and receiving. Additionally, modern technology has provided pages that transmit and receive RF energy. Safe distances are recommended for the Federal Communications Commission-approved, double sideband (4 watts maximum output power) and single sideband (12 watts peak envelope power) units in table VI.

Commercial AM Broadcast Transmitters

Commercial AM broadcast transmitters [0.535 to 1.605 MHZ (Megahertz)] are potentially the most hazardous RF energy source. They combine high power and low frequency so that there is little loss of induced RF energy in the detonator lead wires. (See figure 2.)

Figure 2

Commercial AM Broadcast Transmitter (Vertically Polarized)

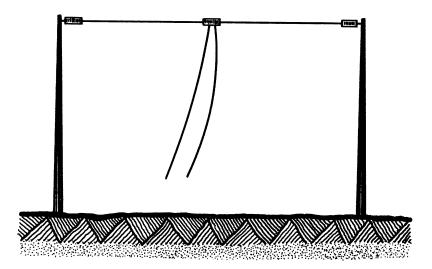


Frequency-modulated FM and TV Transmitters

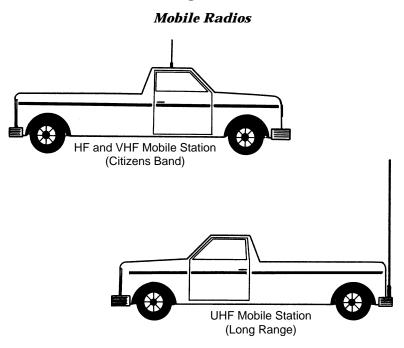
Frequency-modulated FM and TV transmitters are not likely to create hazardous situations. Although their power is extremely high and the antennas are horizontally polarized, their high frequency currents are rapidly attenuated in the detonator or leg wires. This RF source employs antennas on very high towers, which have the additional effect of reducing the electromagnetic field at ground level. (See figure 3.)



Frequency-modulated FM and TV Transmitters (Horizontally Polarized)





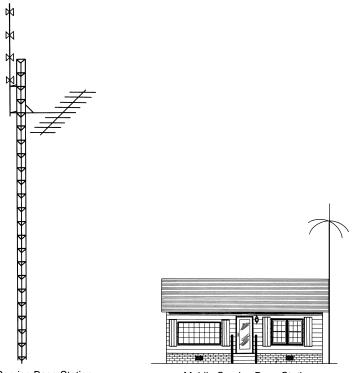


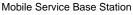
Mobile Sources of RF Energy

Mobile radios and cellular telephones that transmit RF energy must be rated as a high potential hazard because, although their power is low, they can be brought directly into a blasting area. (See figure 4.) Transmitting pagers also need to be considered. Figure 5 depicts other types of antennas associated with radio services.

Figure 5

Antennas Associated with Radio Services





Mobile Service Base Station

Microwave Relays

The hazards of RF energy from microwave relays are small because they operate at a very high frequency, have a restricted radiation pattern, and are not normally located within a blasting area. (See figure 6.)

Figure 6

A Microwave Relay

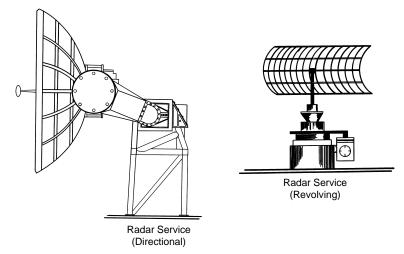


Radar Installations

Radar installations pose a hazard if blasting is done within the radar beam range. Radar installations radiate high power levels through the use of high gain antennas. (See figure 7.)

Figure 7

Radar Installations



Radio Frequency Pickup Circuits

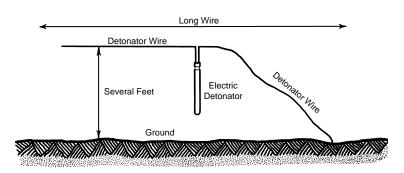
Electric detonator wire layout can act as RF pickup circuits for the radio frequencies used in AM radio broadcasting and mobile operations. Two sensitive RF pickup circuits that might be created by lead wire configuration at electric blasting operations are known as the dipole circuit and the long wire circuit.

Dipole Pickup Circuit

The dipole circuit is depicted in figure 8. The dipole circuit presents the most hazardous conditions when:

- The circuit wiring and/or electric detonator leg wires are elevated several feet off the ground
- The length of this wiring is equal to one-half the wave length of the radio wave
- The electric detonator is located at a point where the RF current in the circuit wiring is at a maximum

Figure 8



Dipole Pickup Circuit

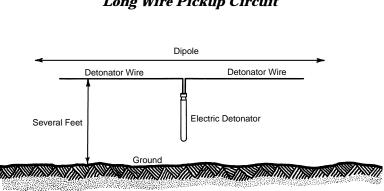
Long Wire Pickup Circuit

The long wire circuit is shown in figure 9. The long wire circuit condition occurs when the electric detonator is at one end of the wiring that:

- Is elevated in the air
- Has a length equivalent to one-quarter of the wavelength of the radio wave
- Is grounded to the earth through the electric detonator

To determine the approximate radio wavelength, the transmitter frequency in megahertz (MHz) is divided into 1,000. For example, a CB transmitter operates on a frequency of 26.96 to 27.33 MHz. This, divided into 1,000, yields a wavelength of 36.6 to 37.1 feet.

Both of the previous circuits require that the lead line or detonator wires be suspended above the ground. Both of the circuits (antennas) achieve their maximum current pickup when they are (1) parallel to a horizontal transmitting antenna (FM, TV, or amateur radio) or (2) pointed toward a vertical antenna (AM, mobile, etc.).



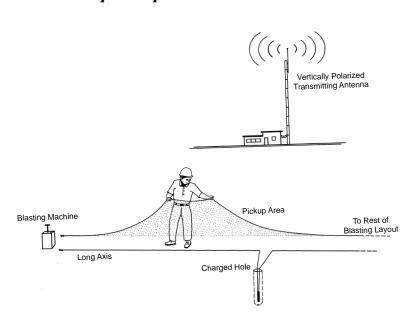
Long Wire Pickup Circuit

Figure 9

Loop Pickup Circuit

Another sensitive RF pickup circuit, and one commonly encountered in blasting operations, is the loop circuit. This circuit is sensitive to the magnetic portion of the electromagnetic wave. The loop circuit receives the maximum pickup when its long axis is placed in the direction of the transmitting antenna. Safe distance tables for AM broadcast transmitters and mobile transmitters (both using vertical antennas) were derived from the loop configuration. Figure 10 shows a preferred case loop pickup circuit.

Figure 10

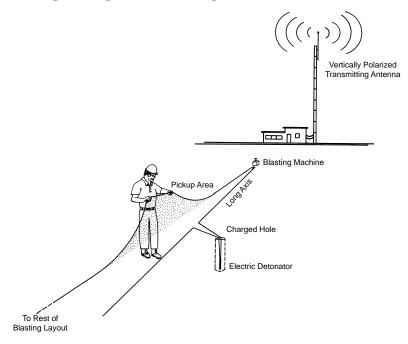


Loop Pickup Circuit—Preferred Case

Figure 11 shows an acceptable but less desirable configuration of loop and transmitting antenna. In general, the loop areas can be reduced by picking up both lead wires as in a duplex wire circuit and making all wire splices as close to the ground as possible.

Figure 11

Loop Pickup Circuit—Acceptable but Less Desirable



General Precautions against RF Energy Sources

The following list of precautions will reduce hazards and increase safety for employees associated with blasting operations near RF energy sources.

- 1. When blasting electrically at a fixed location such as a mine, quarry, or construction site, check to see whether any radio transmitters are located closer to your blasting site than the applicable separation recommended in part 2 of this guide. Always be on the alert for new transmitters. If possible, check each transmitter before it goes into service, to ensure it will not pose a hazard to your blasting operation.
- 2. Keep mobile transmitters away from blasting areas. If transmitters are allowed on or near the blasting area, a strict policy must be set to ensure that the transmitters are always turned off. This precaution should be followed no matter what frequency or energy (watts) the transmitter employs.
- 3. If there is a choice, use the higher frequency bands (450-470 MHz) for mobile transmitters. RF pickup is less efficient at these frequencies than at the lower frequencies.
- 4. Avoid large loops in blasting wiring by running the lead wires parallel to each other and close together.
- 5. If loops are unavoidable, keep them small and orient them broadside towards the transmitting antenna.
- 6. Keep wires on the ground in blasting layouts. Bare connecting points should be elevated slightly to prevent current leakage.
- 7. Arrange all lead lines out of the beam of directional devices such as radar or microwave relay stations.
- 8. If there is any doubt as to the RF hazards in relation to your blasting operations, a non-electric blasting system should be used until you have consulted with a person qualified in RF energy as it relates to blasting operations.

Transportation of Electric Detonators

The transportation of electric detonators does not create a hazard from radio energy as long as the detonators are in their original containers. In their original containers, the leg wires of the detonators are folded or coiled so as to provide effective protection against current induction. Also, the metal body of a vehicle virtually eliminates the penetration of RF energy.

If vehicles equipped with radio transmitters are used to transport electric detonators to and from a job: (1) the caps should be carried in an enclosed metal box lined with a non-sparking material and (2) the transmitter should be turned off when the caps are removed from the box.

Citizens Band Transmitters and Cellular Telephones

CB radios are the most common radio communication in existence today, but cellular telephone use is rapidly increasing. These radios often are in operation in both mobile and base units within close proximity of blasting operations. The units are used constantly on the highways, which are at times close to blasting operations. CBs are used by haul truck drivers, employees, and company officials.

Although the power (maximum 5 watts) is low on CB radios and cellular telephones, precautions should be taken in their use around electric blasting operations. CB radios and cellular telephones should not be operated by anyone on the property during blast hole loading operations. In areas close to public roads where it is impossible to control their usage, mine operators and construction crews should restrict the use of electric detonators and use a non-electric blasting system.

Tables of Distances—RF Sources and Electric Detonators

The tables in this part of the guide are offered to assist mine and quarry operators and commercial blasters. The tables include all of the obvious type of RF transmitters that would be encountered around mines, quarries, and other blasting operations.

The tables were derived from analytical "worst case" calculations. They are based on an assumed 40-milliwatt no-fire level of commercial detonators. Field tests have shown the tables to be conservative, as would be expected. There are numerous uncertainties involved in field tests respecting the efficiency of RF energy pickup and its delivery to the detonator. Thus, both the North Carolina Department of Labor and the Institute of Makers of Explosives strongly recommend that the tables in this guide be followed.

Table I

Recommended Distances for Commercial AM Broadcast Transmitters

(0.535 to 1.605 MHz)

Transmitter Power ^a	Minimum Distance
(watts)	(feet)
Up to 4,000	800
5,000	900
10,000	1,300
25,000	2,000
50,000 ^b	2,900
100,000	4,100
500,000	9,100

a. Power delivered to antenna

b. Maximum power of U.S. broadcast transmitters in this frequency range

Table II

Recommended Distances for Transmitters up to 50 MHz

(Excluding AM Broadcast—Calculated for a Specific Loop Pickup Configuration)^{a,b}

Transmitter Power ^c	Minimum Distance
(watts)	(feet)
100	800
500	1,700
1,000	2,500
5,000	5,500
50,000	17,000
500,000 ^d	55,000

- a. Based on the configuration shown in figure 11 using 20.8 MHz, which is the most sensitive frequency
- b. This table should be applied to international broadcast transmitters in the 10–25 MHz range
- c. Power delivered to antenna
- d. Present maximum for international broadcast

-----Table III

Recommended Distances for VHF TV and FM Broadcasting Transmitters

Effective Radiated										
Power (watts)	Channels 2 to 6	FM Radio	Channels 7 to 13							
Up to 1,000	1,000	800	600							
10,000	1,800	1,400	1,000							
100,000 ^a	3,200	2,600	1,900							
316,000 ^b	4,300	3,400	2,500							
1,000,000	5,800	4,600	3,300							
10,000,000	10,200	8,100	5,900							

a. Present maximum power channels 2 to 6 and FM

b. Present maximum power channels 7 to 13

Table IV

Recommended Distances for UHF TV Transmitters

Effective Radiated Power	Minimum Distance
(watts)	(feet)
Up to 10,000	600
1,000,000	2,000
5,000,000 ^a	3,000
100,000,000	6,000

a. Present maximum power channels 14 to 83

	Frequency	Wavelength	Maximum Transmitter Power	Reference Table
Type	(Megahertz)	(feet)	(watts)	for Safe Distance
Commercial				
Standard Broadcast (AM)	0.535-1.605	1,820–615	50,000	_
Frequency Modulation (FM)	88-108	11.2–9.1	550,000 ^b	≡
TV (Channels 2–6)	54-88	18.2–11.2	100,000 ^b	≡
TV (Channels 7–13)	174–216	5.6-4.5	316,000 ^b	≡
TV (Channels 14–83)	470–890	2.1–1.1	5,000,000 ^b	2
Amateur				
160-Meter Band	1.8–2.0	545-490	1,000	=
80-Meter Band	3.5-4.0	280–246	1,000	=
40-Meter Band	7.0–7.3	140–135	1,000	=
20-Meter Band	14.0–14.4	70.0–68.2	1,000	=
15-Meter Band	21.10–21.25	46.3-46.0	1,000	=
Citizens Band	26.96–27.23	36.6–36.0	5	N
10-Meter Band				
Mobile	28.0–29.7	35.1–33.0	1,000	N
• Fixed	28.0–29.7	35.1–33.0	1,000	=
6-Meter Band	50.0-54.0	19.7–18.2	1,000	N
2-Meter Band	144–148	6.8–6.65	1,000	N
11⁄4-Meter Band	220–225	4.46–4.36	1,000	VIc

Table V Radio Transmitting Stations^a

Automobile Telephone VHF Fixed Station	150–160	2.0–1.875	100	5
VHF Mobile Station	159	1.89	30	: >
UHF Fixed Station	450-470	0.67-0.64	175	>
UHF Fixed Station	470–512	0.64-0.59	60	N
UHF Mobile Station	459	0.65	35	N
<i>Cellular</i> (also others in 420–30,000				
	825–890	0.36-0.33	c	N
2-Way Communications				
HF Range Central Station	25–50	39–20	500	=
	25–50	39–20	500	
VHF Range Central Station	148–174	6.6–5.6	600	Þ
	148–174	6.6-5.6	180	>
UHF Range Central Station	450470	2.2–2.1	180	Þ
	450470	2.2–2.1	180	1>
LF Range (Aviation)	0.2–0.4	5,000–2,500	2,000	_
HF Range (Aviation)	4–23	250-44	50,000	=
VHF Range (Aviation)	118.0–135.9	8.3–7.2	50	100 feet
UHF Range (Aviation)	225–500	4.4–2.0	100	50 feet
	6–23	164–43	50,000	=

a. Partial listb. Present maximum effective radiated powerc. Use 150.8–161.6 MHz column

	UHF	450–470 MHz	Public Use				800 MHz										
				VHF	144–148 MHz	150-161.6 MHz	Public Use	20	30	20	100	130	160	220	240	310	066
(Minimum Distance [feet])	VHF	35–36 MHz	Public Use	4244 MHz	Public Use	50–54 MHz	Amateur	60	80	180	260	350	410	580	640	820	2,600
(Minimum Di					노	28–29.7 MHz	Amateur	70	100	230	320	430	500	710	780	1,010	3,200
					MF	1.6–3.4 MHz	Industrial	30	40	06	120	170	200	280	300	400	1,240
						Transmitter Power ^a	(watts)	5	10	50	100	180 ^b	250	200°	600 ^d	1,000 ^e	10,000 ^f

Recommended Distances of Mobile Transmitters Including Amateur and Citizens Band Table VI

Recommended Minimum Distance	Hand-Held Vehicle-Mounted	5 ft. 65 ft. 20 ft. 110 ft.		Hz range) and for two-way mobile and fixed		units in 35–44 MHz range	1.6 MHz range)		1.6–1.8 MHz band	utput is now permissible on all radio frequen- ave also been assigned to the 30-meter band.	
	Type Ha	Double Sideband, 4 watts maximum transmitter power ————————————————————————————————————	a. Power delivered to antenna	b. Present maximum power for two-way mobile units in VHF (150.8–161.6 MHz range) and for two-way mobile and fixed	station units in UHF (450–460 MHz range)	c. Present maximum power for major VHF two-way mobile and fixed station units in 35-44 MHz range	d. Present maximum power for two-way fixed station units in VHF (150.8–161.6 MHz range)	e. Present maximum power for amateur radio mobile units	f. Present maximum power for some base stations in 42-44 MHz band and 1.6-1.8 MHz band	Due to recent changes made in amateur radio, 1,500 watts of peak power output is now permissible on all radio frequen- cies assigned to the amateur radio service. Additional high frequency bands have also been assigned to the 30-meter band.	

21

Citizens Band, Class D Transmitters, 26.96-27.41 MHz

×
•
Ä
9
2

Standards and Regulations for the Use of Electric Detonators around Radio Frequency Hazards

North Carolina Occupational Safety and Health Standards for the Construction Industry

926.900(k)—Due precautions holes which have been primed prominent display of adequate signs, warning against the use shall be taken to prevent accinduced by radar, radio transelectricity. These precautions Subpart U—Blasting and the on all roads within 1,000 feet other sources of extraneous shall include: (1) Detonators the blasing circuit. (3)(i) The of mobile radio transmitters, and shunted until wired into Use of Explosives: 29 CFR dental discharge of electric powerlines, dust storms, or blasting caps from current nitters, lightning, adjacent shall be short-circuited in

North Carolina Occupational Safety and Health Standards for General Industry

910.109(e)(vii)—Due precaufeet of the blasting operations. ions shall be taken to prevent ric blasting caps from current nduced by radar, radio transelectricity. These precautions shall include: (b) The posting accidental discharge of elecuse of mobile radio transmitother sources of extraneous of signs warning against the ters on all roads within 350 powerlines, dust storms, or mitters, lightning, adjacent Subpart H—Hazardous Materials: 29 CFR

Federal Occupational Safety and Health Standards Same as N.C. Occupational Safety and Health Standards for General Industry, 29 CFR 1910.109(e)(vii) and (e)(vii)(b) and the N.C. Occupational Safety and Health Standards for the Construction Industry, 29 CFR 1926.900(k).

National Fire Code

radio transmitters on all roads blasting in the vicinity of radio ommendations with regard to transmitters or powerlines, as Chapter 7—Use of Explosive Precautions shall be taken to current induced by radar and Observance of the latest rec-Materials for Blasting: 7-1.15 prevent accidental discharge extraneous electricity. These The posting of signs warning precautions shall include: (a) radio transmitters, lightning, storms, or other sources of of electric detonators from adjacent powerlines, dust within 350 feet (107 m) of against the use of mobile blasting operations. (b)

North Carolina Occupational Safety and Health Standards for the Construction Industry

writing and shall be certified as petent person shall be consult situation, and alternative provisions may be made which are foot distance would create an of blasting operations. Whenained at the construction site operational handicap, a comsubdivision by the competent ever adherence to the 1,000 description of any such altermeeting the purposes of this ed to evaluate the particular rent any premature firing of adequately designed to prework, and shall be available natives shall be reduced to description shall be mainduring the duration of the electric blasting caps. A person consulted. The

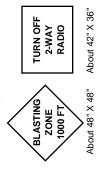
North Carolina Occupational Safety and Health Standards for General Industry

Federal Occupational Safety and Health Standards

National Fire Code

set forth in IME Safety Library Publication No. 20, Safety Guide for the Prevention of Radio Frequency Hazards in the Use of Electric Blasting Caps.

North Carolina Occupational Safety and Health Standards for the Construction Industry for inspection by representatives of the Commissioner of Labor. (3)(ii) Specimens of signs which would meet the requirements of subdivision (i) of this subparagraph (3) are the following:



(4) Ensuring that mobile radio transmitters which are less than 100 feet away from electric blasting caps, in other than original container, shall be deenergized and effectively locked.

North Carolina Occupational Safety and Health Standards for General Industry

Federal Occupational Safety and Health Standards

National Fire Code

North Carolina Occupational Safety and Health Standards for the Construction Industry

(5) Compliance with the recommendations of the Institute of Makers of Explosives with regard to blasting in the vicinity of radio transmitters as stipulated in Radio Frequency Energy—A Potential Hazard in the Use of Electric Blasting Caps IME Publication No. 20.

North Carolina Occupational Safety and Health Standards for General Industry

Federal Occupational Safety and Health Standards

National Fire Code

Glossary

Amateur Service. A service of intercommunications and technical investigations carried on by duly authorized persons interested in radio techniques.

Aviation Services. Services of fixed and land stations and mobile stations on land and on board aircraft primarily for the safe expedition and economical operation of aircraft.

Broadcasting Service. A radio communication service in which the transmissions are intended for direct reception by the general public.

Citizens Band Radio. A radio communication service of fixed, land, and mobile stations intended for personal or business radio communication, radio signaling, (and) control of remote objects or devices.

Fixed Service. A service of radio communication between specified fixed points.

Fixed Station. A station in the fixed service.

International Broadcast Service. A service whose transmissions are intended to be received directly by the general public in foreign countries.

Land Station. A station in the mobile service intended to be used while in motion or during halts at unspecified points.

Maritime Services. Services intended for maritime radio communication and including fixed stations, land stations, and mobile stations on land and on board ships.

Megahertz. 1,000,000 cycles per second.

Mobile Service. A service of radio communication between mobile and land stations, or between mobile stations.

Mobile Station. A station in the mobile service intended to be used while in motion or during halts at unspecified points.

Standard Frequency Terms and Bands. High Frequency Band (HF): 3–30 MHz Gigahertz (GHz): 1 GHz = 1,000,000,000 cycles per second Medium Frequency Band (MF): 0.3–3 MHz Megahertz (MHz): 1 MHz = 1,000,000 cycles per second Ultra High Frequency Band (UHF): 300–3,000 MHz Very High Frequency Band (VHF): 30–300 MHz

References

- Atlas Powder Company. *Handbook of Electric Blasting.* Dallas, Texas, 1985.
- E.I. Dupont de Nemours. *Dupont's Blasters' Handbook.* 175th Anniversary Ed. Wilmington, Delaware, 1977.
- Institute of Makers of Explosives. *Safety Library Publication No. 20.* Washington, D.C., 1988.
- National Fire Code. *Use of Explosive Material for Blasting.* Chapter 7.
- *North Carolina OSHA Standards for General Industry.* 29 CFR 1910.
- North Carolina OSHA Standards for the Construction Industry. 29 CFR 1926.

The following industry guides are available from the N.C. Department of Labor's Division of Occupational Safety and Health:

- #1. A Guide to Safety in Confined Spaces
- #2. A Guide to Procedures of the Safety and Health Review Board of North Carolina
- #3. A Guide to Machine Safeguarding
- #4. A Guide to OSHA in North Carolina
- #5. A Guide for Persons Employed in Cotton Dust Environments
- #6. A Guide to Lead Exposure in the Construction Industry
- #7. A Guide to Bloodborne Pathogens in the Workplace
- #8. A Guide to Voluntary Training and Training Requirements in OSHA Standards
- #9. A Guide to Ergonomics
- #10. A Guide to Farm Safety and Health
- #11. A Guide to Radio Frequency Hazards With Electric Detonators
- #12. A Guide to Forklift Operator Training
- #13. A Guide to the Safe Storage of Explosive Materials
- #14. A Guide to the OSHA Excavations Standard
- *#15. A Guide to Developing and Maintaining an Effective Hearing Conservation Program*
- #17. A Guide to Asbestos for Industry
- #18. A Guide to Electrical Safety
- #19. A Guide to Occupational Exposure to Wood and Wood Dust
- #20. A Guide to Crane Safety
- #21. A Guide to School Safety and Health
- #23. A Guide to Working With Electricity
- #25. A Guide to Personal Protective Equipment
- #26. A Guide to Manual Materials Handling and Back Safety
- #27. A Guide to the Control of Hazardous Energy (Lockout/Tagout)
- #28. A Guide to Eye Wash and Safety Shower Facilities
- #29. A Guide to Safety and Health in Feed and Grain Mills
- #30. A Guide to Working With Corrosive Substances
- #31. A Guide to Formaldehyde
- #32. A Guide to Fall Prevention in Industry
- #33. A Guide to Office Safety and Health
- #34. A Guide to Safety and Health in the Poultry Industry
- #35. A Guide to Preventing Heat Stress
- #36. A Guide to the Safe Use of Escalators and Elevators
- #37. A Guide to Boilers and Pressure Vessels
- #38. A Guide to Safe Scaffolding
- #39. A Guide to Safety in the Textile Industry
- #40. A Guide to Emergency Action Planning
- #41. A Guide to OSHA for Small Businesses in North Carolina

Occupational Safety and Health (OSH) Sources of Information

You may call 1-800-NC-LABOR to reach any division of the N.C. Department of Labor; or visit the NCDOL home page on the World Wide Web, Internet Web site address: http://www.nclabor.com. N.C. Division of Occupational Safety and Health Mailing Address: Physical Location: 111 Hillsborough St. 4 W. Edenton St. Raleigh, NC 27601-1092 (Old Revenue Building, 3rd Floor) Local Telephone: (919) 807-2900 Fax: (919) 807-2856 For information concerning education, training and interpretations of occupational safety and health standards contact: Bureau of Education, Training and Technical Assistance Mailing Address: 4 W. Edenton St. Physical Location: 111 Hillsborough St. Raleigh, NC 27601-1092 (Old Revenue Building, 4th Floor) Telephone: (919) 807-2875 Fax: (919) 807-2876 For information concerning occupational safety and health consultative services and safety awards programs contact: Bureau of Consultative Services Mailing Address: 4 W. Edenton St. Physical Location: 111 Hillsborough St. Raleigh, NC 27601-1092 (Old Revenue Building, 3rd Floor) Telephone: (919) 807-2899 Fax: (919) 807-2902 For information concerning migrant housing inspections and other related activities contact: Agricultural Safety and Health Bureau Mailing Address: Physical Location: 4 W. Edenton St. 111 Hillsborough St. Raleigh, NC 27601-1092 (Old Revenue Building, 2nd Floor) Telephone: (919) 807-2923 Fax: (919) 807-2924 For information concerning occupational safety and health compliance contact: Safety and Health Compliance District Offices Raleigh District Ôffice Telephone: Safety (919) 662-4597 Fax: (919) 662-4709 Health (919) 662-4711 **Charlotte District Office** (901 Blairhill Road, Suite 200, Charlotte, NC 28217-1578) Safety (704) 342-6163 Telephone: Fax: (704) 342-5919 Winston-Salem District Office (901 Peters Creek Parkway, Winston-Salem, NC 27103-4551) Safety (336) 761-2700 Health (336) 761-2700 Telephone: Fax: (336) 761-2326 Fax: (336) 761-2130 Wilmington District Office (1200 N. 23rd St., Suite 205, Wilmington, NC 28405-1824) (910) 251-2678 Telephone: Fax: (910) 251-2654 Asheville District Office (204 Charlotte Highway, Suite B, Asheville, NC 28803-8681) Telephone: (828) 299-8232 Fax: (828) 299-8266 *** To make an OSHA Complaint, OSH Complaint Desk: (919) 807-2796*** For statistical information concerning program activities contact: Planning, Statistics and Information Management Mailing Address: Physical Location: 4 W. Edenton St. 111 Hillsborough St. Raleigh, NC 27601-1092 (Old Revenue Building, 2nd Floor) Telephone: (919) 807-2950 Fax: (919) 807-2951 For information about books, periodicals, vertical files, videos, films, audio/slide sets and computer databases contact: N.C. Department of Labor Library Mailing Address: 4 W. Edenton St. Physical Location: 111 Hillsborough St. Raleigh, NC 27601-1092 (Old Revenue Building, 5th Floor) Telephone: (919) 807-2848 Fax: (919) 807-2849 N.C. Department of Labor (Other than OSH) 4 W. Edenton St. Raleigh, NC 27601-1092 Telephone: (919) 733-7166 Fax: (919) 733-6197